

Septic Detective



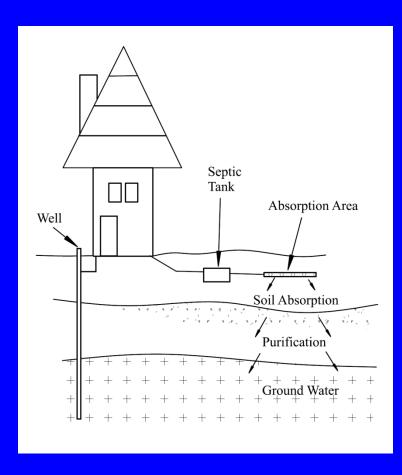
Jeff Rachlin / Frank Parker

We need to think outside the box! What did we think in 1492?






Overview – How Do They Work



- Raw sewage leaves the house and enters a treatment tank
- Effluent leaves the treatment tank and enters an absorption area
- Effluent is purified prior to reaching the water table

• How the pieces fit together.




11/11/2022

What happens when things go wrong?

Control Panel















11/11/2022

10



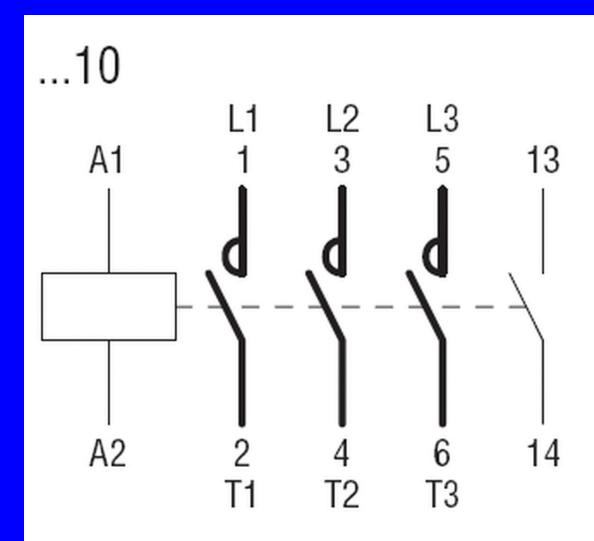




















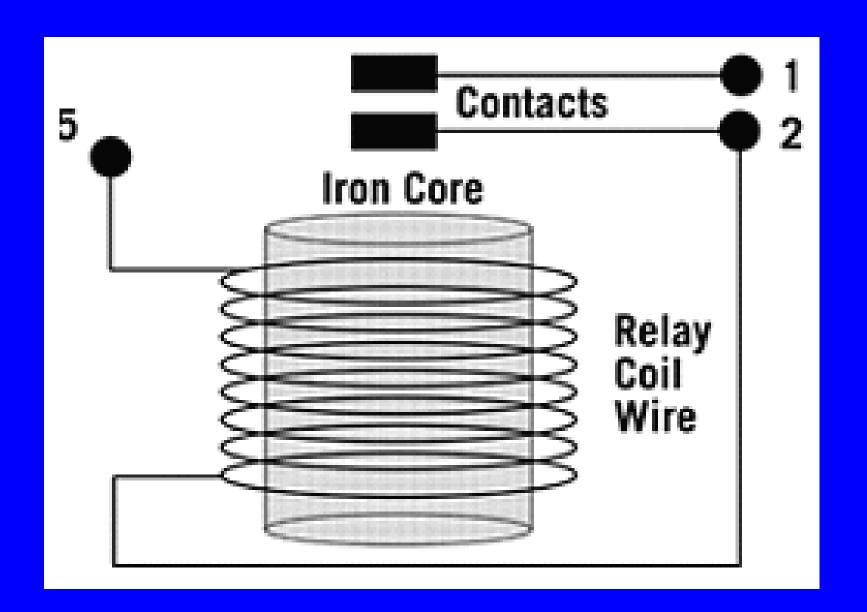










































































MODEL / MODELE / MODELO VFC200P-5T 1PHASE / MONOPHASE / MONOFASICO 50 / 60 Hz apoles / POLES / POLOS

PULES / PULLS / I ULU		
VOLTS / VOLTIOS	115	230
OUTPUT HP / CV EN SORTIE/HP DE SAUDA	.37	.37
OUTPUT HPTCV EN SORTEM DE STORE	3.6	18
MAX. / MAXI. / MAX. AMPS	0.0	34
MAX. / MAXI. / MAX. "H2O	34	
MAX / MAXL / MAX. CFM	42	42

SER NO./NO.SÉRIE/NO.DE SERIE

0501J774802 098

Fuji Electric Co. Ltd.

Tokyo Japan de in Taiwan

THERMALLY PROTECTED AVEC PROTECTION THERMOUE PROTEGTDO TERMICAMENTE A STATE OF THE PARTY OF THE PAR

EVESTRIS

CONNECTION DIAGRAM DIAGRAMME DE CABLAGE DIAGRAMA DE CONEXIONES

FUJI

BAS VOLTAGE BAJO VOLTAJE







AdvanTex Treatment System





- Recirculates the wastewater.
- Biological treatment on vertical geotextile media.
- Reduces nitrogen content in effluent.
















































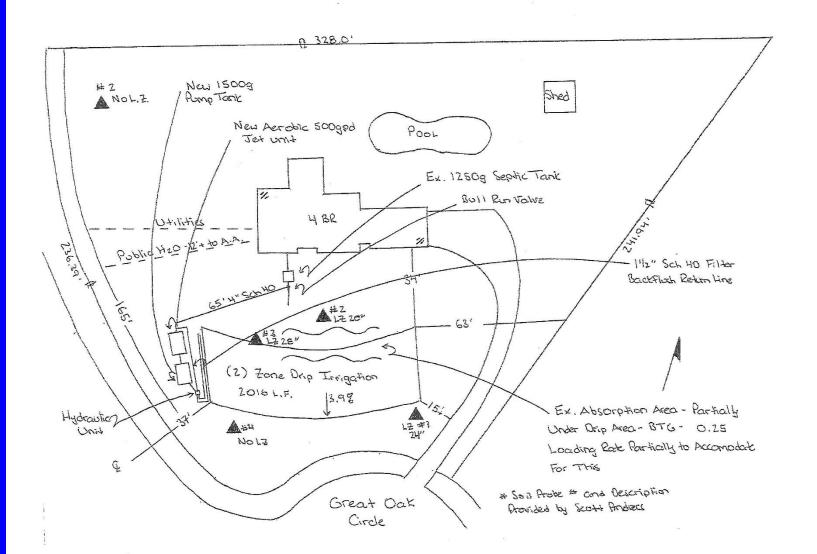
































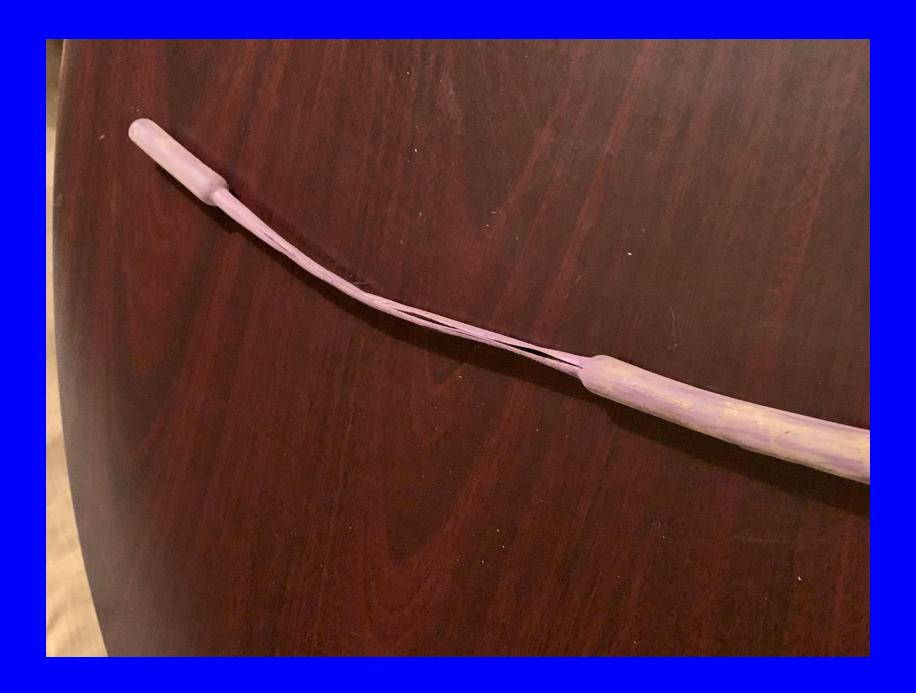






























Thank You!